


# REGIONAL FINANCIAL SERVICES MERGERS & ACQUISITIONS UPDATE

MID-ATLANTIC REGION Q1 2023

### **REGIONAL M&A TRANSACTION STATISTICS**


#### Number of Regional Whole Bank & Thrift Transactions



# Regional Average Deal Value to Tangible Book [1]



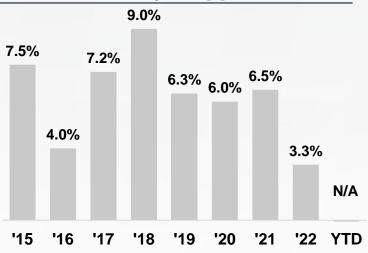
# Regional Average Deal Value to LTM Earnings [1]



### Regional Average Deal Value to Assets [1]



# Regional Average Tangible Book Premium to Core Deposits [1]



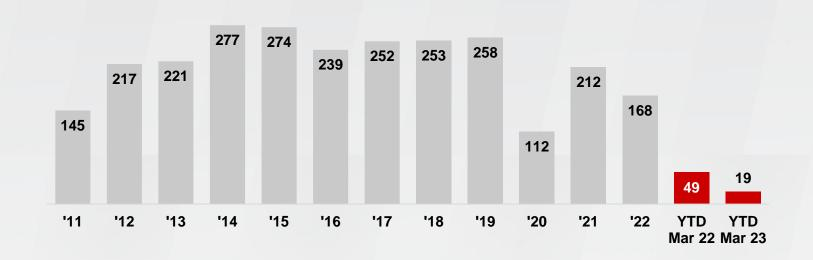
1. YTD based on 1 transaction with publicly available pricing data

Note: Includes all whole bank transactions in Delaware, Washington, D.C., Maryland, New Jersey, New York, Pennsylvania, and Puerto Rico

Source: S&P Global Market Intelligence

### **NATIONAL M&A TRANSACTION STATISTICS**

#### **Number of National Whole Bank & Thrift Transactions**



# National Average Deal Value to Tangible Book

#### '11 1.10 **'12** 1.20 '13 1.25 '14 1.42 '15 1.44 '16 1.38 **'17** 1.66 '18 1.75 1.58 '19 '20 1.35 '21 1.57 '22 1.55 **YTD** 1.47

# National Average Deal Value to LTM Earnings



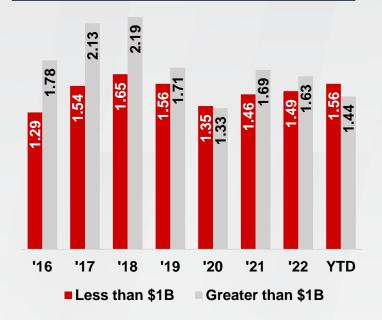
Source: S&P Global Market Intelligence

FORVIS CAPITAL ADVISORS SERVICES

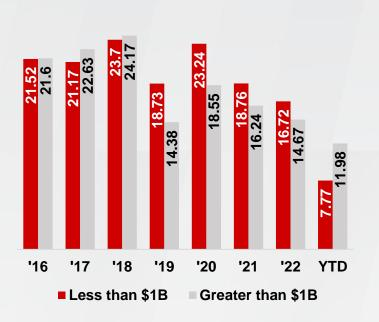
- Company Sales & Divestitures
- Management Buyouts
- Debt & Equity Recapitalizations
- Succession Planning & Strategic Options Analysis
- Mergers & Acquisitions
- Affiliations

### NATIONAL M&A TRANSACTION STATISTICS BY ASSET SIZE

National Average Deal Value to Tangible Book

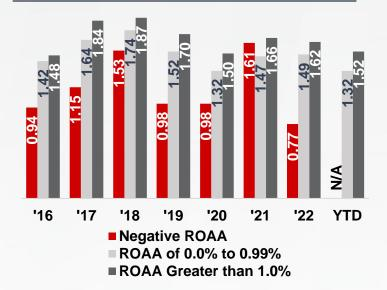


National Average Deal Value to LTM Earnings

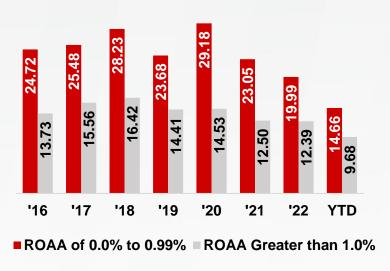


### NATIONAL M&A TRANSACTION STATISTICS BY PERFORMANCE

National Average Deal Value to Tangible Book by Performance



National Average Deal Value to LTM Earnings by Performance\*



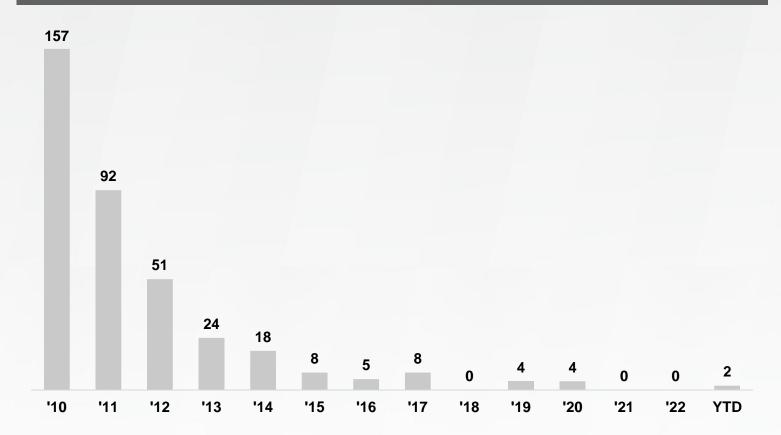
<sup>\*</sup> Deal value to LTM earnings for negative ROAA transactions are not meaningful and therefore are not presented in this chart Source: S&P Global Market Intelligence

### **REGIONAL PUBLICLY TRADED BANKING COMPANIES**

Name	Ticker	State	Total Assets (\$MM)	Total Equity (\$MM)	Stock Price 3/31/23	Price Change YTD	Price to Tangible Book		Dividend Yield	Return on Assets	Return on Equity	Equity/ Assets
JPMorgan Chase & Co.	JPM	NY	3,665,743	292,332	\$130.31	-2.8%	180.32	10.78	3.07%	0.98%	13.22%	7.97%
Citigroup Inc.	С	NY	2,416,676	201,838	\$46.89	3.7%	57.22	6.70	4.35%	0.62%	7.48%	8.33%
The PNC Financial Services	PNC	PA	557,263	45,812	\$127.10	-19.5%	178.03	9.18	4.72%	1.11%	12.64%	8.21%
The Bank of New York Mellon	BK	NY	405,783	40,741	\$45.44	-0.2%	218.08	15.67	3.26%	0.60%	6.23%	10.04%
M&T Bank Corporation	MTB	NY	200,730	25,318	\$119.57	-17.6%	138.56	10.37	4.35%	1.05%	8.36%	12.61%
New York Community Bancorp, Inc.	NYCB	NY	90,144	8,824	\$9.04	5.1%	109.81	7.17	0.00%	1.01%	9.18%	9.79%
Popular, Inc.	BPOP	PR	67,638	4,093	\$57.41	-13.4%	127.68	3.92	3.83%	1.51%	18.35%	6.05%
Valley National Bancorp	VLY	NY	49,074	5,496	\$9.24	-18.3%	112.78	8.11	4.76%	1.03%	9.09%	11.22%
F.N.B. Corporation	FNB	PA	43,725	5,653	\$11.60	-11.1%	140.30	9.51	0.00%	1.05%	8.02%	12.90%
Fulton Financial Corporation	FULT	PA	26,932	2,580	\$13.82	-17.9%	126.84	8.28	4.34%	1.10%	11.21%	9.60%
Customers Bancorp, Inc.	CUBI	PA	20,896	1,403	\$18.52	-34.7%	47.53	2.84	0.00%	1.13%	16.37%	6.71%
WSFS Financial Corporation	WSFS	DE	18,636	2,068	\$37.61	-17.0%	193.28	10.78	1.60%	1.10%	9.03%	11.16%
First BanCorp.	FBP	PR	18,634	1,326	\$11.42	-10.2%	164.84	7.18	4.90%	1.57%	18.66%	7.11%
Community Bank System, Inc.	CBU	NY	15,836	1,552	\$52.49	-16.6%	434.71	15.17	3.35%	1.21%	10.85%	9.80%
Sandy Spring Bancorp, Inc.	SASR	MD	13,833	1,484	\$25.98	-26.3%	105.43	7.06	5.23%	1.26%	11.23%	10.73%
Average			406,133	34,327	\$44.13	-14.0%	159.37	9.11	3.02%	1.09%	10.85%	9.84%

Source: S&P Global Market Intelligence

## NATIONAL FAILED BANK STATISTICS



Source: Federal Deposit Insurance Corporation

### **FORVIS SERVICES**

# Abundant services. Sheer precision.

**FORVIS** offers a full range of services and industry-focused expertise to provide you with insightful solutions and help you stay a cut above the competition.

#### FINANCIAL

#### **ASSURANCE & RISK**

- Audit, review, & compilations
- Benchmarking
- Internal audit
- Internal control studies
- SEC filings
- SOX 404 compliance

#### **CONSULTING**

- Accounting outsourcing
- Budgeting & financial planning
- Cost accounting
- Employee benefit plan & administering
- ESOP feasibility analysis
- Forecasts & projections

# FEDERAL & STATE TAX PLANNING & COMPLIANCE

- Corporate tax planning
- Inventory tax planning
- R&D tax credit enhancements
- Real estate cost segregation studies
- Restructuring planning
- State & local tax planning

# FORENSICS & VALUATION CONSULTING

- Strategic insolvency & bankruptcy
- Business valuations
- Fraud detection
- Litigation support
- Computer forensics
- Data analytics

# INTERNATIONAL TAX STRATEGIES

- DISC
- Expatriate assignment services
- Foreign tax credit planning
- Global structuring support
- Indirect global taxes
- Transfer pricing

# INVESTMENT & FINANCIAL PLANNING

- Estate & gift planning
- Family tax planning
- Investment management
- Personal wealth planning
- Retirement planning

#### TRANSACTION SERVICES

- Financial diligence
- M&A tax structuring
- Federal, state, & local tax diligence
- Technology diligence

### **GROWTH & ADVISORY**

#### **INVESTMENT BANKING**

- Mergers & acquisitions
- Company sales & divestitures
- Debt & equity recapitalizations
- Management buyouts
- Affiliations
- Succession planning
- Strategic options analysis

#### **ECONOMIC DEVELOPMENT**

- Expansion projects
- Grants & public incentives

#### INTERNATIONAL MARKET

- Development
- Exporting
- Direct investment
- Licensing
- Acquisitions

#### **FORVIS OPTICS**

# BUSINESS PERFORMANCE INTELLIGENCE

- Data extraction & analysis
- Business activity analysis
- Cost & profitability reporting
- Business strengths, values, & opportunity planning

#### **TECHNOLOGY**

#### **APPLICATIONS SOFTWARE**

- Sage
- Sage Intacct
- Microsoft Dynamics CRM
- Microsoft Dynamics F&O
- Microsoft Dynamics GP & Business Central

#### IT RISK SERVICES

- Virtual CIO
- IT audits & general control testing
- Cyber risk assessment
- Penetration testing
- Incident response
- Regulatory compliance

### **CONTACT US**



Chris Hargrove
Managing Director
Louisville, KY
502.552.0603
chris.hargrove@forvis.com



Wyatt Jenkins
Director
Springfield, MO
417.865.8701
wyatt.jenkins@forvis.com



### **ABOUT US**

The professionals of FORVIS Capital Advisors, LLC (FCA) have more than 200 years of combined experience helping company owners plan for and execute their growth and exit strategies. From managing the sale of a company to negotiating the acquisition of a competitor or raising debt and equity capital to improve financial and operational flexibility, FORVIS can help you to develop a specific course of action for achieving your desired results.

FCA, a wholly owned subsidiary of FORVIS, LLP, helps companies and stockholders go beyond their numbers by creating value through investment banking solutions that include mergers, acquisitions, sales, recapitalizations, management buyouts, and financings.

Founded in 1994, FCA is staffed with experienced investment bankers and financial analysts. In addition, the firm draws on the resources of FORVIS with its network of accountants, auditors, tax professionals, business consultants, and industry-specific consultants.

FCA is a member of the Financial Industry Regulatory Authority and the Securities Investor Protection Corporation.

### **INDUSTRY FOCUS**

<ul><li>Healthcare Services</li></ul>		Manufacturing & Distribution			
Long-Term Care	Revenue Cycle Management	Metal Fabrication	Industrial Automation		
Specialty Hospitals	Behavioral Health	Rubber & Plastics Manufacturing	Transportation & Logistics		
Construction & Engineer	ing	Consumer Services & Product	:s		
Engineering Companies	Construction Contractors	Food & Beverage	Apparel		
Building Materials		Grocery & Convenience Stores	Enthusiast Products		
Financial Services		Business Services			
Commercial Banks	Mortgage Companies	Professional Services	Tech-Enabled		
Insurance Brokerages	FinTech	Human Resources & Staffing	Services Telecom		